Land Transaction Committee Cook County Land Bank Authority CCLBA Activities Report

Darlene A. Dugo, Deputy Director Data Compiled by Alex Simmons, Planning Analyst September 10th, 2021







This report covers an update of:

- Core Business Activities
- Scavenger Sale
- Transparency

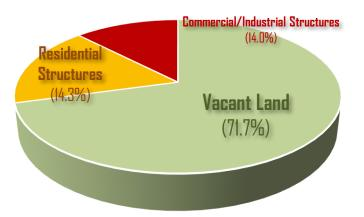


Core Business Activities

2021 Core Business Activities (December 1, 2020 – August 31, 2021)						
	In Progress	Completed	2021 Goals	% Goal		
Acquisition	3,641	493 (+58)	800	62%		
Disposition	91	165 (+25)	250	66%		
Cumulative Core Business Outcomes (as of 8/31/2021)						
Community Wealth		\$122,977,058	\$134,000,000	92%		
Scavenger Sale – Redemptions		\$14,496,230	1,122			
Cumulative Core Business Activities (as of 8/31/2021)						
Acquisition	2,798	Rehab		906		
Disposition	1,266	Reoccupied	858			

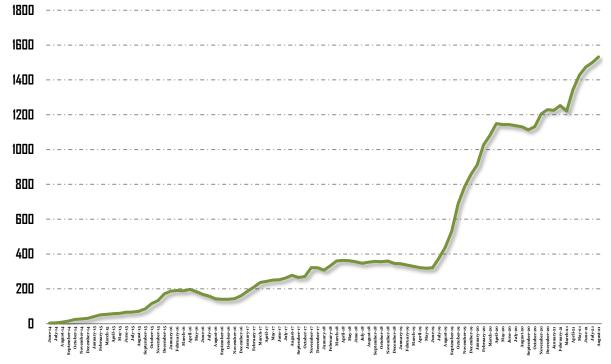


Inventory: Breakdown



Current Inventory Breakdown (as of 8/31/2021)		
LAND USE TYPE	TOTAL	
Vacant Land	1,099	
Residential Structures	219	
Commercial/Industrial Structures	214	
TOTAL	1,532	

Monthly Breakdown (June '14 - August '21)





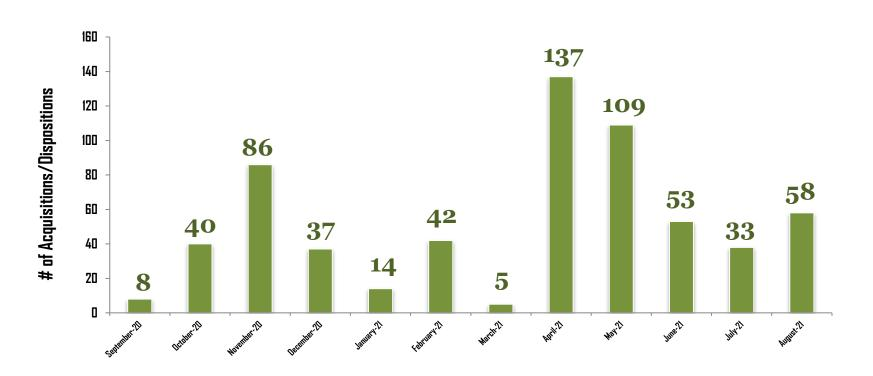
Dispositions: Breakdown

FY 2021 DISPOSITION PIPELINE (as of 8/31/2021)				
IN PROCESS	COMPLETED	END USER CLASSIFICATION		
15	17	Not-for-Profit (NFP) Organizations		
64	96	Community Developers		
0	0	Faith-Based Organizations		
0	5	Business Owner		
6	27	Homebuyers		
6	20	Municipality/Gov't Entity		
91	165	TOTAL		



Acquisitions: Monthly Breakdown

Acquisitions | 12-Month Review

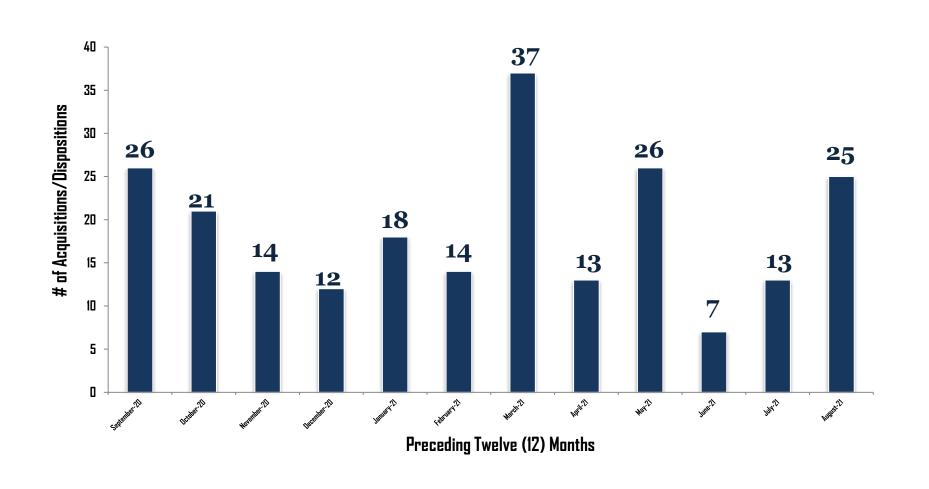


Preceding Twelve (12) Months



Dispositions: Monthly Breakdown

Dispositions | 12-Month Review

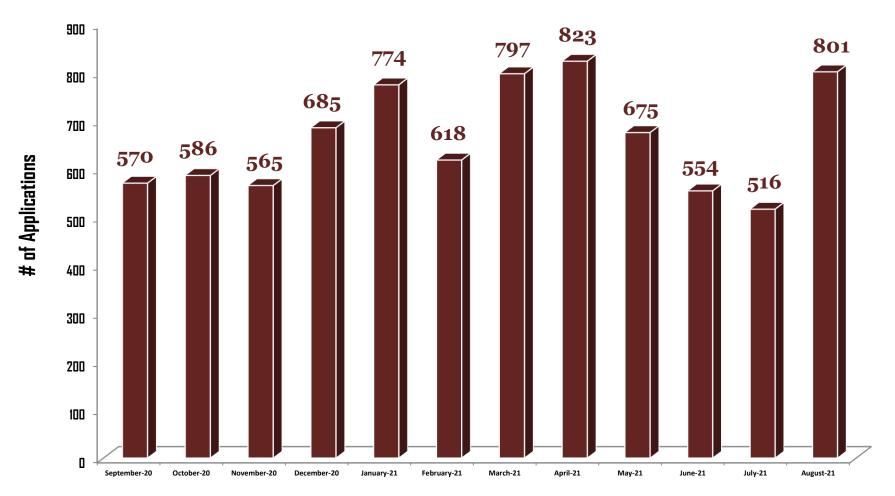




Applications: Monthly Breakdown

Number of Applications Received | 12-Month Review

Total # of Applications | 26,785



Preceding Twelve (12) Months



Tax Certificate Program - Status

Tax Certificate Status (As of 8/31/2021)

STATUS OF CERTIFICATE/DEED	*Expected Months From Acquisition	TOTAL	Residential Structures (Subset)	Commercial/ Industrial Structures (Subset)
Tax Deeds Recorded	-	1,744	278	240
Tax Deeds Issued/Approved but not Recorded (Working through Point of Sale Requirements)	o-2 Months	205	71	73
Certificates – Completed Prove-Up Hearings Pending Issuance of Tax Deed	3-6 Months	1,267	622	199
Certificates – Outstanding Prove-Up Hearings	7-10 Months	50	0	15
Certificates – Cases Filed (Scheduled Court Call)	11-12 Months	1,073	81	256
Certificates Submitted – Pending Filing	12+ Months	1,045	397	54
* <u>NOTE</u> : Expected months from acquisition is heavily dependent on the Clerk of the Circuit Court, I Office, & legal counsel's capacity.	CC Recorder's TOTAL	5,384		

2015 Scav Sale – Outstanding Certs

Tax Deeds Issued/Approved but not Recorded (Working through Point of Sale Requirements)	28
Certificates – Completed Prove-Up Hearings Pending Issuance of Tax Deed	3
Certificates – Outstanding Prove-Up Hearings	0





- Transparency Evaluate policies and practices
 - List of properties acquired and sold during August
 - Review number of properties buyers may purchase at one time
- Collaboration Compliment municipalities' strategic planning
 - Invest South/West
- Outreach Understand how best to work with:
 - Municipalities
 - Developers Existing and new partners
 - Strategic partnerships